

## LOAD-ROTORS® TILTERS

2000-6000 lbs.





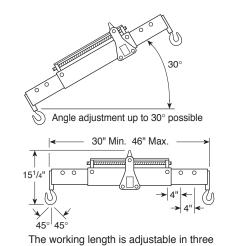


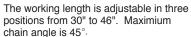
- For lifting or positioning components, Power Team's heavy duty lifting slings are just right.
- The heavy-duty Load-Rotors<sup>®</sup>, when used with a crane or hoist, greatly reduce time and effort.
- A self-locking worm and gear set in the Load-Rotor\* head permits rapid angle adjustment of the component being handled.
- Whenever you have big, heavy components to move or position, nothing helps you get the job done easier and faster than the 6,000 lb. "Tilter."
- \* Note: not to be used for overhead lifting.

6000

LR6000

5/16





15/8

		ORDERING INFORMATION Chain Chain Lg. W/ Lifting Hex				Gear	Product
Capacity	Order	Size	Swivel Hooks	- 0	Drive End	Ratio	Wt.
(lbs.)	No.	(in.)	(in.)	(in.)	(in.)		(lbs.)
2000	LR2000	1/4	56	11/4	5/8	34:1	9
4000	LR4000	5/16	65	13/4	5/8	82:1	23

65



82:1

73